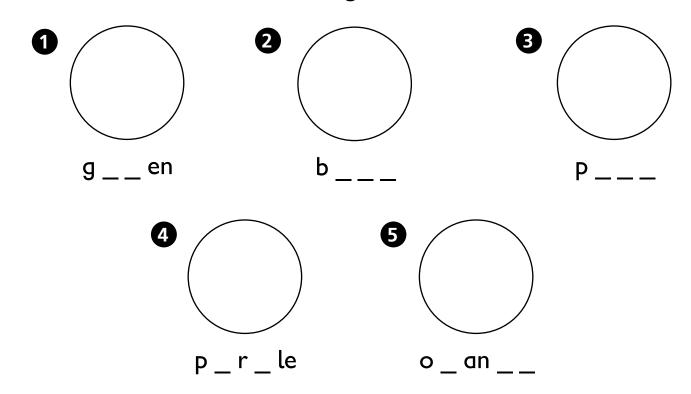
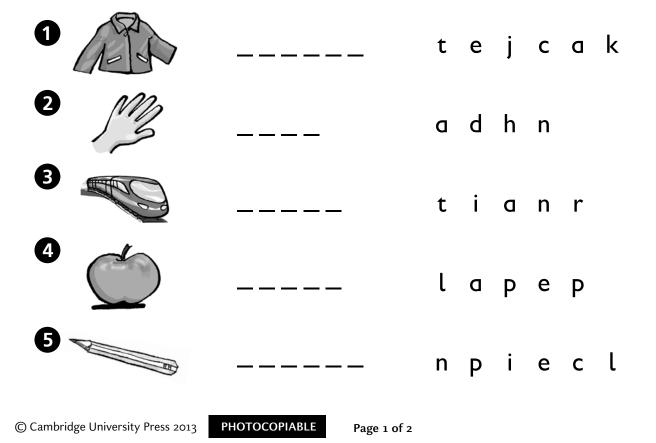


Michs Box 2

Part 1. Write the missing letters and colour.




Part 2. Look at the pictures. Write the words.



Michs Box 2

# Part 3. Tisten and colour.



Part 4. Read and complete the sentences. There is one extra word.


I've got spell May I please Thank you hand up

- **1** ..... come in, please?
- 2 Can I have a pencil, .....?
- B Can you \_\_\_\_\_ 'black'?
- **4** I put my ......
- **5** .....a pencil, a pen and a ruler.





Part 1. Read and write the number.



# Part 2. A Distance and complete the sentences. There's one \_\_\_\_\_\_ on the desk.


- 2 There are \_\_\_\_\_ in the bookcase.
- 3 There's one big eraser ......

# B Now listen and write the words.



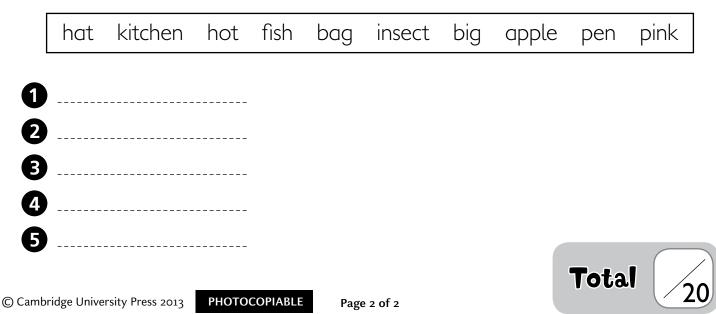


# Part 3. Look at the picture. Write the answers.



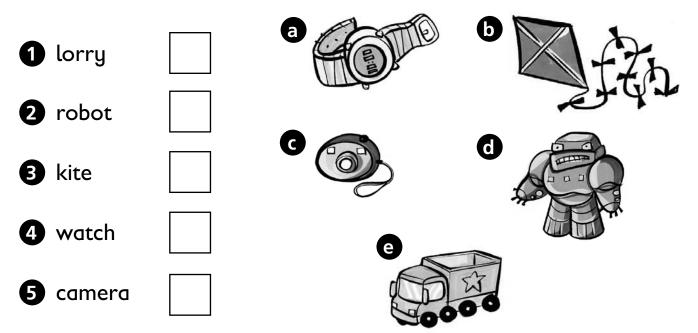
0	How many fish are there?
2	How many pencils are there?
B	How many bags are there?
4	How many tables are there?
6	How many books are there?

# Part 4. Write the words that do <u>not</u> have the /I/ sound.






Part 1. Look and match. Write the letter.



Part 2. The set of the



© Cambridge University Press 2013

PHOTOCOPIABLE

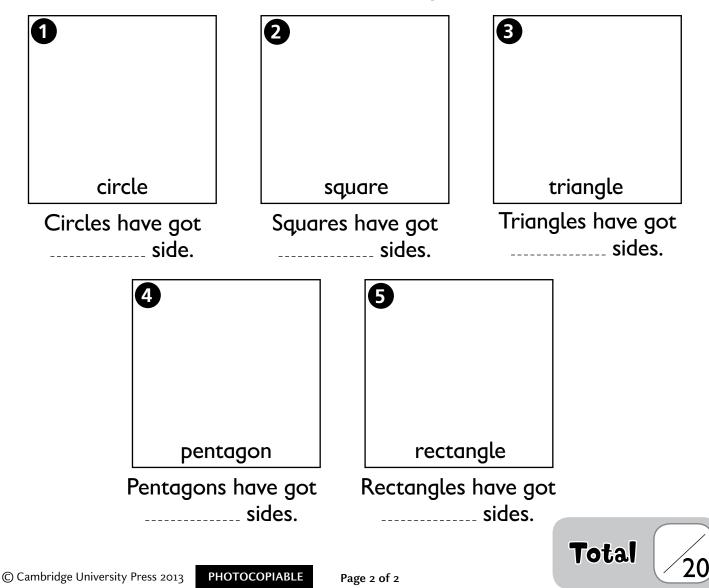


# Part 3. Read and answer the questions.

Suzy's got a red plane and a pink ball. Simon's got a blue robot and a white car. The robot is his favourite toy. Meera's got a black camera. Alex has got a computer game and a black car.


1	What colour is Suzy's ball?
2	What is Simon's favourite toy?
B	Whose is the camera?
4	Whose is the computer game?
6	Whose is the black car?

# Part 4. Read and draw. Complete the sentences.





Part 1. The Listen and draw lines.



# Part 2. Read and circle Yes or No.

Simon is sitting next to Suzy on the sofa in the living room. There are two red and two blues shoes on the floor. Simon says, "Are those red shoes yours Suzy?" Suzy says, "No, they're not mine, they're Stella's." Simon says, "The blue shoes are mine."

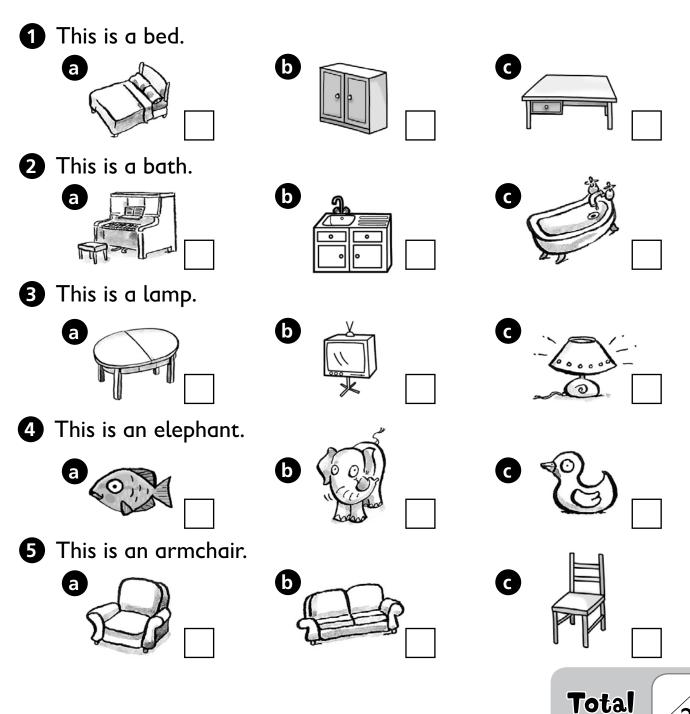
1	There are three children sitting on the sofa.	Yes	No
2	The children are in the dining room.	Yes	No
3	There are four shoes on the floor.	Yes	No
4	The red shoes are Suzy's.	Yes	No
6	The blue shoes are Simon's.	Yes	No



# Part 3. Circle five words with the /e/ sound.

ten bed lamp leg bathroom seven elephant

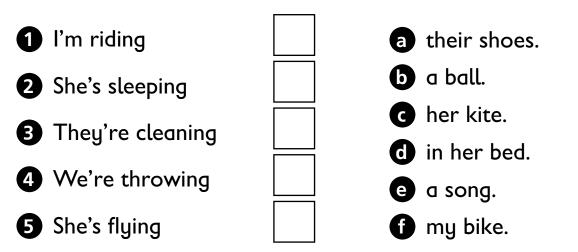
# Part 4. Read and look at the pictures. Tick ( $\checkmark$ ) the box.




PHOTOCOPIABLE



Part 1. Read and match. Write the letters. There is one extra letter.

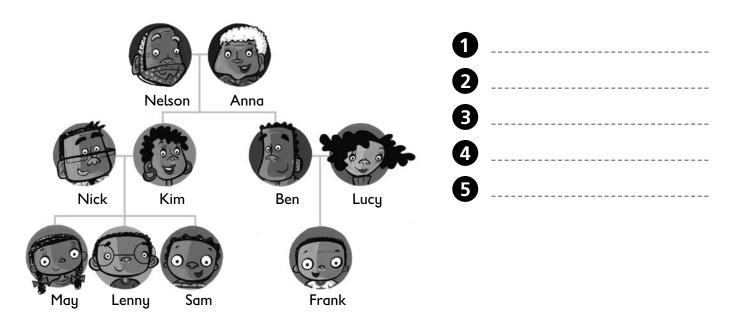


# Part 2. Look at the pictures. Answer the questions.






# Part 3. The second seco




Part 4. Look at the pictures and complete the sentences.





Part 1. Look at the pictures. Write the words.

-----

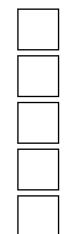


Part 2. Read and order the dialogue. Write the numbers.



a Apple juice, please.

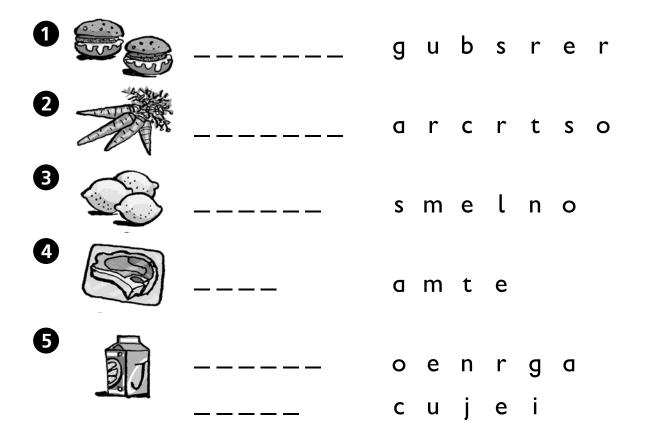
- **b** Thank you.
- **c** Water, apple juice or milk?
- d Can I have a drink, please?
- e Here you are.





Part 3. The Listen and circle Yes or No.		
1 Mary is having lunch in her house.	Yes	No
2 Mary is eating with her friends.	Yes	No
3 Mary is having chicken and chips.	Yes	No
4 Mary's favourite lunch is chicken and rice.	Yes	No
5 Mary's favourite fruit is pears.	Yes	No

Part 4. Look at the pictures. Write the words.








### Name: ....

Part 1. Look at the pictures. Write the words.



# Part 2. Read and write the animal in the correct place.

This is the Park Zoo. The crocodiles are under the fish. The fish are next to the snakes. The blue animals under the snakes are birds. The birds are between the crocodiles and the monkeys. The giraffes are next to the monkeys. The snakes are between the tigers and the fish.



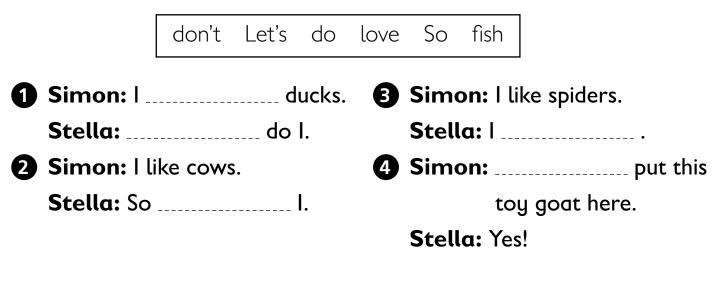
PHOTOCOPIABLE



# Part 3. The sentences. Write the animals.

1	These are birds. We can get	from them. They're
	brown or white.	Animal =
2	They're long and haven't got	
	or brown.	Animal =
B	They can swim and	
	and no ears. They are green.	Animal =
4	These farm animals are big. Th	ey're black and white. We can get
	from them.	Animal =
6	They're big. You can	these animals. They've got
	four legs.	Animal =

Part 4. Read and complete the sentences. There is one extra word.










Part 1. Look and read. Tick if true ( $\checkmark$ ) or cross ( $\checkmark$ ) if not true.







This is a café.

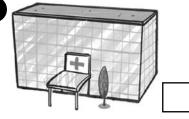
This is a shop.

5

This is a park.



This is a street.



This is a hospital.


# Part 2. Read and write the names.

You're Alex. You're sitting in front of Will.

You're Sara. You're sitting between Alex and Peter.

You're Monica. You're sitting behind Peter.

You're Sandra. You're sitting between Will and Monica.









# Part 3. Tisten and draw lines.

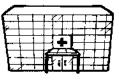
Kicl's Box 2











# Part 4. Read and complete the questions.


Where are Who's How many What colour Where's

- **1** ..... cars are there?
- **2** ..... is the bus?
- **3** ..... the children?
- 4 ..... the doll with the bag?
- 5 ..... next to Mummy?




Kid's Box 2

Part 1. Look at the pictures. Draw lines to complete the words. Match to the pictures.



Part 2. There is one extra picture.




PHOTOCOPIABLE



Name: ..


Part 3. Read and match. Write the letters. There is one extra letter.



Part 4. Write the clothes words in the correct box.

jumper boots shorts sandals scarf


Winter	Summer







Part 1. Look at the pictures. Write the words.



# Part 2. Read the text. Circle Yes or No.

I'm William. I'm eight years old. I like singing and playing the piano. I don't like playing basketball. I love swimming and riding a horse. My favourite hobby is reading.

1	William likes singing.	Yes	No
2	William doesn't like playing the piano.	Yes	No
ß	William likes playing basketball.	Yes	No
4	William loves riding a horse.	Yes	No
6	William doesn't like reading.	Yes	No



## Name: ...

# Part 3. The set of th

1 Tom			
2 Mary			
3 Rob			
4 Ann			
5 Bill			

# Part 4. Look at the pictures and complete the sentences.





# Part 1. Read and look at the words. Write the words. There are six extra words.

orange juice sausage orange burger carrot banana lemon cake cereal lemonade pasta

- 1 This is a yellow drink.
- 2 This is a yellow fruit. It is long.
- 3 You eat this at a birthday party. It can have chocolate.

4 This is meat. It is long. 5 You eat this at breakfast with milk.

# Part 2. Write the words in the text. There is one extra word.

# Alex's Birthday Party

\_\_\_\_\_

This is Alex's birt	hday party.
Ann is having burg	gers and
(1)	Ben is
drinking (2)	Jack
doesn't like fruit.	He doesn't
eat (3)	
got a new (4)	for
his birthday and i	s eating a lot
of (5)	
them!	







orange juice



pencils




apples



© Cambridge University Press 2013 PHOTOCOPIABLE






Part 4. Read and order the dialogue. Write the numbers.

- a Yes, here you are and here is the sausage.
- **b** Oh sorry. Can I have some water, please?
- Can I have a sausage, please?


CPS Box 2

- **d** Thank you.
- One moment, please. I'm cooking the sausages.









PHOTOCOPIABLE



# Part 2. The Listen and spell. Write the names.

1	
2	
B	
4	
6	


# Part 3. Read and complete the sentences. There are two extra options.

cooking, Dad the sun the kitchen in my bed a watermelon of you is mine

1 I'm sleeping
<b>2</b> We're cleaning
3 What are you?
4 That bag
<b>5</b> Can I take a photo?



# Part 4. Look and read. Write Yes or No.



- There are two children on the beach.
   The woman is playing with the children
   There are birds flying in the sky.
   The man is swimming in the sea.
   There is a ball on a boat.
  - Total 20



#### 20 marks per evaluation. 5 marks per part

## Unit 1 Evaluation

#### Part 1

- 1 green 2 blue
- 3 pink
- 4 purple
- 5 orange

#### Part 2

- 1 jacket
- 2 hand
- 3 train
- 4 apple
- 5 pencil

#### Part 3

- 1 pen = red
- 2 table = brown
- 3 door = black
- 4 bag = yellow

#### 5 eraser = grey

#### Part 4

- 1 May I
- 2 please
- 3 spell
- 4 hand up
- 5 l've qot

# Unit 2 Evaluation

#### Part 1

- 1 eleven
- 2 eighteen
- 3 sixteen
- 4 twelve
- 5 thirteen

#### Part 2

- Α
- 1 long ruler 2 nine books
- 3 under the chair

#### в

- 4 teachers
- 5 board

#### Part 3

- 1 There are fourteen.
- 2 There are two.
- 3 There are ten.
- 4 There are three. 5 There are fifteen.

#### Part 4

1 hat 2 hot 3 bag

© Cambridge University Press 2013

- 4 apple
- 5 pen

## Unit 3 Evaluation

Answer Key

3 He's hitting a/the ball/He's playing baseball.

5 He's kicking a/the football / playing football.

Part 2

Part 3

1 Anna

2 Nick

3 Lucy

5 May

Part 4

Part 1

1 chips

2 eggs

3 milk

4 bread

Part 2

Part 3

1 No

2 Yes

3 No

4 Yes

5 Yes

Part 4

1 burgers

2 carrots

3 lemons

5 orange juice

Unit 7 Evaluation

4 meat

Part 1

1 sheep

2 goat

5 duck

Part 2

Top row: fish, snakes, tigers

Far right: giraffes

Bottom row: crocodiles, birds, monkeys

Answer key Evaluation Units 1-7

3 mouse 4 spider

5 chicken

1 am cleaning / window

3 am helping / kitchen

5 am taking / rubbish

Unit 6 Evaluation

1 d Can I have a drink, please?

2 c Water, apple juice or milk?

3 a Apple juice, please.

4 e Here you are.

5 b Thank you.

2 am laying / table

4 am making / bed

4 Nelson

1 He's sleeping. 2 She's jumping.

4 She's running.

- Part 1 1 e
- 2 d
- 3 b
- 4 a 5 c
- Part 2
- 1 Sam and boat
- 2 Nick and car
- 3 lill and doll
- 4 Stella and bike
- 5 Ann and train

#### Part 3

- 1 It's pink.
- 2 It's a/the (blue) robot.
- 3 It's Meera's.
- 4 It's Alex's.
- 5 It's Alex's.

#### Part 4

- 1 Drawing of a circle 1 side
- 2 Drawing of a square 4 sides
- 3 Drawing of a triangle 3 sides
- 4 Drawing of a pentagon 5 sides 5 Drawing of a rectangle - 4 sides

## Unit 4 Evaluation

- Part 1
- 1 mirror on wall in bathroom
- 2 sofa next to television in living room
- 3 mat under window in hall
- 4 phone on kitchen table
- 5 clock next to bedroom window

#### Part 2

- 1 No
- 2 No
- 3 Yes
- 4 No 5 Yes

#### Part 3

Circled: ten, bed, leg, seven, elephant

#### Part 4

- 1 a
- 2 c
- 3 c
- 4 b
- 5 a

## Unit 5 Evaluation

- Part 1
- 1 f 2 d
- 3 a
- 4 b

PHOTOCOPIABLE

5 c



#### Part 3

- 1 eggs hen(s)/chicken(s)
- 2 legs snake(s)
- 3 jump frog(s)
- 4 milk cow(s)
- 5 ride horse(s)

#### Part 4

- 1 love / So
- 2 do
- 3 don't
- 4 Let's
- Unit 8 Evaluation

#### Part 1

- 1 X 2 ✓
- 2 🗸
- 3 X
- 4 X
- 5 🗸

#### Part 2

Top row: Alex, Sara, Peter Bottom row: Will, Sandra, Monica

#### Part 3

- 1 The hospital is next to the park.
- 2 The shoe shop is between the pet shop and the flower shop.
- 3 The bus is in front of the flower shop.
- 4 The flat (block of flats) is behind the flower shop.
- 5 The toy shop is next to the furniture shop.

#### Part 4

- 1 How many
- 2 What colour
- 3 Where are
- 4 Where's
- 5 Who's

# Unit 9 Evaluation

© Cambridge University Press 2013

#### Part 1

- 1 e glas<u>ses</u>
- 2 d sh<u>irt</u>
- 3 b hand<u>bag</u>
- 4 a trou<u>sers</u>
- 5 c dr<u>ess</u>

#### Part 2

- 1 e shirt = blue
- 2 c socks = brown
- 3 b jacket = red
- 4 f jeans = black 5 a hat = grey

#### Part 3

- 1 c
- 2 d
- 3 f
- 3 T 4 a
- 5 b

#### Part 4

Winter: jumper, boots, scarf Summer: shorts sandals

## Unit 10 Evaluation

#### Part 1

- 1 table tennis
- 2 badminton 3 basketball
- 4 hockey
- 5 painting

#### Part 2

- 1 Yes 2 No
- 2 NO
- 4 Yes
- 5 No

#### Part 3

Tom:	1	under football
Mary:	X	under fishing
Rob:	X	under guitar
Ann:	1	under playing tennis
Bill:	1	under baseball

#### Part 4

- 1 riding a bike
- 2 reading
- 3 drawing/painting
- 4 running 5 taking a photo

## Unit 11 Evaluation

#### Part 1

- 1 lemonade
- 2 banana
- 3 cake
- 4 sausage

#### 5 cereal

#### Part 2 1 fries

- 2 orange juice
- 3 apples
- 4 camera
- 5 sweets

#### Part 3

- 1 would / eat / please
- 2 me / taking

#### Part 4

PHOTOCOPIABLE

- 1 c Can I have a sausage, please?
- 2 e One moment, please. I'm cooking the sausages.
- 3 b Oh sorry. Can I have some water, please?
- 4 a Yes, here you are and here is the sausage.
- 5 d Thank you.

# Answer Key

## Unit 12 Evaluation

Answer key Evaluation Units 7-12

Part 1 1 b 2 c 3 a 4 c
5 b
Part 2 1 Andy 2 Martha 3 Neil 4 Stacey 5 Luke

- Part 3
- 1 in my bed
- 2 the kitchen
- 3 cooking, Dad 4 is mine
- 5 of you

Part 4

1 Yes

2 No

3 No

4 No

5 Yes



# **Recording scripts**

### Unit 1 Evaluation

#### Part 3

Listen and colour. You will hear each question twice.

- 1 The pen is red.
- 2 The table is brown.
- 3 The door is black.
- 4 The bag is yellow.
- 5 The eraser is grey.

#### That is the end of Part 3.

## Unit 2 Evaluation

#### Part 2

Section A: Listen and complete the sentences. You will hear each question twice.

1 There's one long ruler on the desk.

- 2 There are nine books in the bookcase
- 3 There's one big eraser under the chair.

Section B: Listen and write the words. You will hear each question twice

4 T-E-A-C-H-E-R-S

5 B-O-A-R-D

That is the end of Part 2.

## Unit 3 Evaluation

#### Part 2

Listen and draw lines. You will hear each question twice.

- 1 Whose is the boat? It's Sam's
- 2 Whose is the car? It's Nick's
- 3 Whose is the doll? It's Jill's
- 4 Whose is the bike? It's Stella.
- 5 Whose is the train? It's Ann's

That is the end of Part 2.

## Unit 4 Evaluation

#### Part 1

Listen and draw lines. You will hear each question twice.

- 1 There's a mirror on the wall in the bathroom.
- 2 In the living room there's a sofa next to the television.
- 3 There's a mat under the window in the hall.
- 4 There's a phone on the table in the kitchen. 5 There's a clock next to the window in the
- bedroom.

That is the end of Part 1.

## Unit 5 Evaluation

#### Part 3

Listen and look at the picture. Write the names. You will hear each question twice.

- 1 She's Sam's grandma.
- 2 He's Lenny's daddy.
- 3 She's Frank's mummy.
- 4 He's May's grandpa.
- 5 She's Frank's cousin.

That is the end of Part 3.

### Unit 6 Evaluation

#### Part 3

Listen and circle yes or no. You will hear everything twice. You have 20 seconds to read the questions.

It's lunchtime. Mary is having lunch at school with her friends. She's having fish and chips, but her favourite lunch is chicken and rice. Her favourite fruit are pears.

That is the end of Part 3.

## Unit 7 Evaluation

#### Part 3

Listen and complete the sentences. Then write the animals. You will hear each question twice.

- 1 These are birds. We can get eggs from them. They are brown or white.
- 2 They're long and haven't got legs. They can be green or brown.
- 3 They can swim and jump. They've got big feet, long legs and no ears. They are green.
- 4 These farm animals are big. They're black and white. We can get milk from them.
- 5 They're big. You can ride these animals. They've got four legs.

That is the end of Part 3.

## Unit 8 Evaluation

#### Part 3

Listen and draw lines. You will hear each question twice.

1 The hospital is next to the park.

- 2 The shoe shop is between the pet shop and the flower shop.
- 3 There is a bus in front of the flower shop.
- 4 Grandma's flat is behind the flower shop.
- 5 The toy shop is next to the furniture shop.

That is the end of Part 3.

### **Unit 9 Evaluation**

#### Part 2

Listen and colour. There is one extra picture. You will hear each question twice.

1 I'm wearing a blue shirt.

- 2 l've got brown socks.
- 3 You're wearing a red jacket.
- 4 You've got black jeans.
- 5 He's got a grey hat.

That is the end of Part 2.



## Unit 10 Evaluation

#### Part 3

Listen and tick if true, or cross if not true. You will hear everything twice.

- 1 Hi Tom, do you like playing football? Yes, I like playing football.
- 2 Hi Mary, do you like fishing? Fishing? No, I don't.
- 3 Rob, do you like playing the guitar? I don't like playing the guitar.
- 4 Hi Ann, do you like playing tennis? I love playing tennis!
- 5 Bill, do you like playing baseball? Playing baseball? Yes, I do.

That is the end of Part 3.

## Unit 11 Evaluation

#### Part 3

Listen and complete. You will hear each question twice.

- 1 Hi Jill! What would you like to eat? I'd like a pear, please.
- 2 Nick! Smile at me! I'm taking a photo of you!
- That is the end of Part 3.

## Unit 12 Evaluation

#### Part 1

Listen and tick the box. You will hear each question twice.

1 What is Nick doing?		
Girl	Is Nick in his house helping?	
Boy	No, he's in the park.	
Girl	Is he eating an ice cream?	
Boy	No he's playing badminton.	
2 Where is Ben's truck?		
Woman	Are you sad, Ben?	
Boy	Yes, I can't find my truck.	
Woman	Is it next to that shoe?	
Воу	No, look! It's under the table.	
3 What is Sandra's favourite drink?		
Воу	What are you drinking Sandra? Water?	
Girl	No, it's milk.	
Boy	Is that your favourite drink?	
Girl	No. My favourite is orange juice.	
4 Where's Mum?		
Boy	Is Mum in the bedroom?	
Girl	She's in the kitchen cooking.	
Boy	No! Look, she's in the living room watching TV.	

- 5 Where does James want to go on holiday? Girl Where are you going on holiday,
- Boy No, my dad wants to visit my
- grandma in the city. I don't want to go. Girl Where do you want to go?
- Boy I want to go to the mountains.

That is the end of Part 1.

# **Recording scripts**

#### Part 2

Listen and spell. You will hear each question twice.

#### 1

1	
Woman	Hi! What's your name?
Boy	My name's Andy.
Woman	Can you spell it, please?
Boy	Yes, A-N-D-Y.
Woman	Thank you.
2	
Man	What's your name?
Girl	Martha.
Man	Can you spell it, please?
Girl	M-A-R-T-H-A.
Man	Thank you.
3	
Woman	Can you spell your name, Neil?
Boy	Yes, N-E-I-L.
Woman	Thanks.
4	
Girl	My name's Stacey.
Man	Can you spell it, please?
Girl	Yes, S-T-A-C-E-Y
Man	Thank you.
5	
Woman	ls your name Luke?
Boy	Yes.
Woman	Can you spell it, please?
Boy	Yes. L-U-K-E.
That is th	ne end of Part 2.